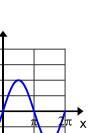
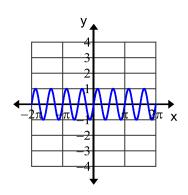
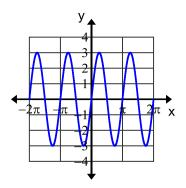
1.



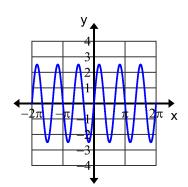
2.



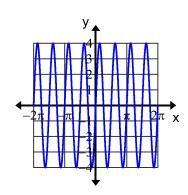
3.



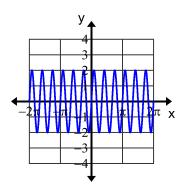
4.



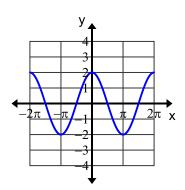
5.



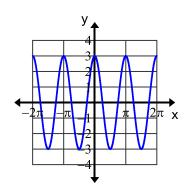
6.



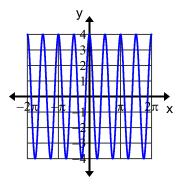
7.



8.



9.



Give the equation of each graph above. There have been no phase shifts.

Graph 1 = _____

Graph 2 = _____

Graph 3 = _____

Graph 4 = _____

Graph 5 = _____

Graph 6 = _____

Graph 7 = _____

Graph 8 = _____

Graph 9 = _____